

Technical Data Sheet

1.6mm round Subminiature Infrared LED

SIR26-21C/L117/TR8

Features

- Compatible with infrared and vapor phase reflow solder process.
- Small double-end package
- Peak wavelength λ p=875nm
- Package in 12mm tape on 7" diameter reel.
- Pb free
- The product itself will remain within RoHS compliant version.



Descriptions

• SIR26-21C/L117/TR8 is an infrared emitting diode in miniature SMD package which is molded in a water clear plastic with spherical top view lens. The device is spectrally matched with silicon photodiode and phototransistor

Applications

- PCB mounted infrared sensor
- Infrared remote control units with high power requirement
- Gas Counter
- Infrared applied system

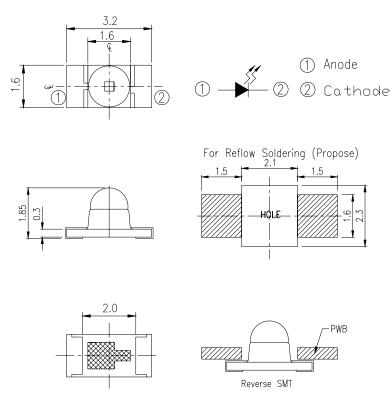
Device Selection Guide

LED Part No.	Chip	Lens Color	
	Material	Lens Color	
SIR	GaAlAs	Water clear	

Everlight Electronics Co., Ltd. http:\\www.everlight.com Rev 2 Page: 1 of 10



Package Dimensions



Notes: 1.All dimensions are in millimeters

2.Tolerances unless dimensions ±0.1mm

Absolute Maximum Ratings (Ta=25℃)

Parameter	Symbol	Rating	Units
Continuous Forward Current	I_{F}	65	mA
Reverse Voltage	V_R	5	V
Operating Temperature	T_{opr}	-25 ~ +85	$^{\circ}\!\mathbb{C}$
Storage Temperature	T_{stg}	-40 ~ +85	$^{\circ}\!\mathbb{C}$
Soldering Temperature	T_{sol}	260	$^{\circ}\! \mathbb{C}$
Power Dissipation at(or below)	P_d	110	mW
25°C Free Air Temperature			

Notes: * Soldering time ≤ 5 seconds.

Everlight Electronics Co., Ltd. http:\\www.everlight.com Rev 2 Page: 2 of 10



Electro-Optical Characteristics (Ta=25 $^{\circ}$ C)

Parameter	Symbol	Condition	Min.	Typ.	Max.	Units
Radiant Intensity	Ee	$I_F=20\text{mA}$	2.0	4.5		mW/sr
Peak Wavelength	λp	$I_F=20\text{mA}$		875		nm
Spectral	Δλ	$I_F=20\text{mA}$		42		nm
Bandwidth	Δ <i>χ</i>	1F-201111		42		11111
Forward Voltage	V_{F}	$I_F=20\text{mA}$		1.3	1.7	V
Reverse Current	I_R	V _R =5V		-	10	μΑ
Optical rise and fall time	$t_{\rm r}/t_{\rm f}$	I _F =100mA		25	35	ns
View Angle	2 \theta 1/2	I _F =20mA		35		deg

Everlight Electronics Co., Ltd. http:\\www.everlight.com Rev 2 Page: 3 of 10

Device No: DTS-262-157 Prepared date: 07-20-2005 Prepared by: Jaine Tsai

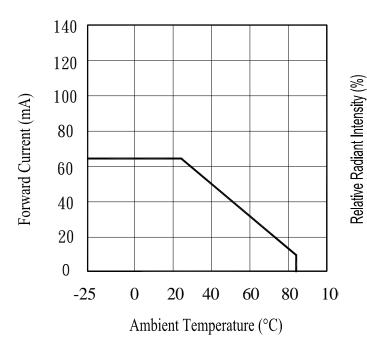


Typical Electro-Optical Characteristics Curves

Fig.1 Forward Current vs.

Ambient Temperature

Fig.2 Spectral Distribution



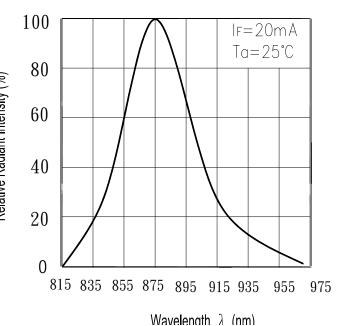


Fig.3 Peak Emission Wavelength
Ambient Temperature

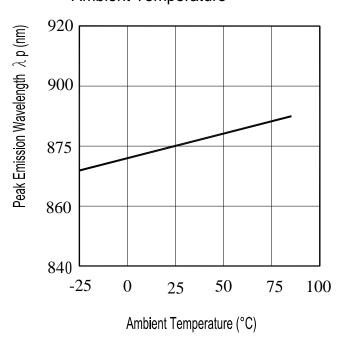
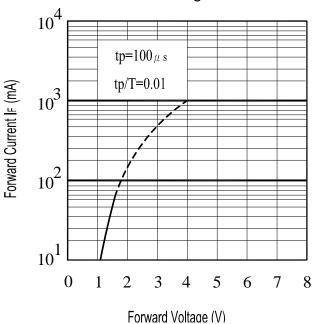


Fig.4 Forward Current vs. Forward Voltage



Everlight Electronics Co., Ltd. http:\\www.everlight.com Rev 2 Page: 4 of 10



Typical Electro-Optical Characteristics Curves

Fig.5 Relative Intensity vs.
Forward Current

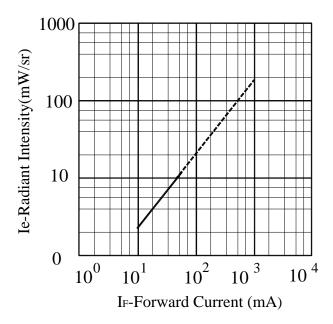


Fig.7 Relative Intensity vs.

Ambient Temperature(°C)

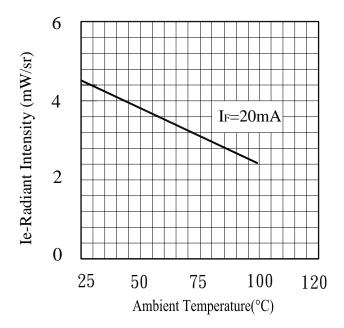


Fig.6 Relative Radiant Intensity vs.

Angular Displacement

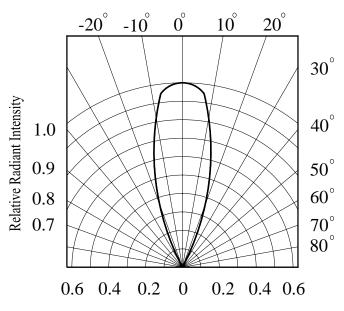
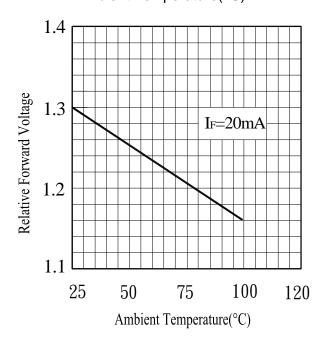


Fig.8 Forward Current vs.

Ambient Temperature(°C)



Everlight Electronics Co., Ltd. http://www.everlight.com Rev 2 Page: 5 of 10



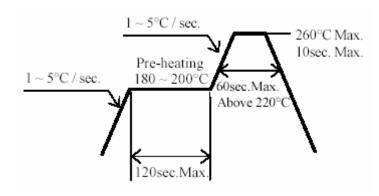
Precautions For Use

1. Over-current-proof

Customer must apply resistors for protection, otherwise slight voltage shift will cause big current change (Burn out will happen).

- 2. Storage
 - 2.1 Do not open moisture proof bag before the products are ready to use.
- 2.2 Before opening the package, the LEDs should be kept at 30°C or less and 90%RH or less.
- 2.3 The LEDs should be used within a year.
- 2.4 After opening the package, the LEDs should be kept at 30° C or less and 70%RH or less.
- 2.5 The LEDs should be used within 168 hours (7 days) after opening the package.
- 2.6 If the moisture absorbent material (silica gel) has faded away or the LEDs have exceeded the storage time, baking treatment should be performed using the following conditions.

 Baking treatment: 60±5°C for 24 hours.
- 3. Soldering Condition
- 3.1 Pb-free solder temperature profile



- 3.2 Reflow soldering should not be done more than two times.
- 3.3 When soldering, do not put stress on the LEDs during heating.
- 3.4 After soldering, do not warp the circuit board.

Everlight Electronics Co., Ltd. http:\\www.everlight.com Rev 2 Page: 6 of 10 Device No: DTS-262-157 Prepared date: 07-20-2005 Prepared by: Jaine Tsai

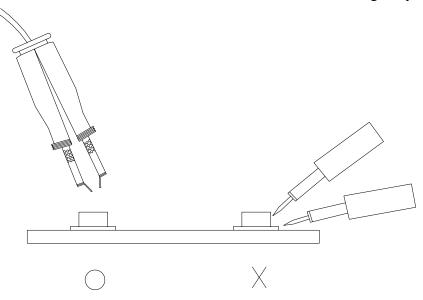


4. Soldering Iron

Each terminal is to go to the tip of soldering iron temperature less than 280° C for 3 seconds within once in less than the soldering iron capacity 25W. Leave two seconds and more intervals, and do soldering of each terminal. Be careful because the damage of the product is often started at the time of the hand solder.

5.Repairing

Repair should not be done after the LEDs have been soldered. When repairing is unavoidable, a double-head soldering iron should be used (as below figure). It should be confirmed beforehand whether the characteristics of the LEDs will or will not be damaged by repairing.



Everlight Electronics Co., Ltd. http://www.everlight.com Rev 2 Page: 7 of 10



Reliability Test Item And Condition

The reliability of products shall be satisfied with items listed below.

Confidence level: 90%

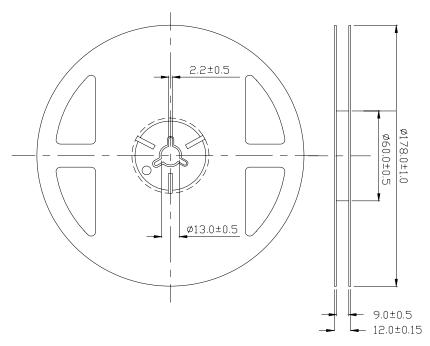
LTPD: 10%

NO.	Item	Test Conditions	Test Hours/	Sample	Failure	Ac/Re
			Cycles	Sizes	Judgement	
					Criteria	
1	REFLOW	TEMP. : 260°C±5°C	6Mins	22pcs		0/1
		5secs			$I_R \ge U \times 2$	
2	Temperature Cycle	H : 100°C	50Cycles	22pcs	Ee≦Lx0.8	0/1
		5mins			$V_F \ge U \times 1.2$	
		L: -40°C				
3	Thermal Shock	H :+100°C ▲ 5mins	50Cycles	22pcs	U: Upper	0/1
		↓ 10secs	-		Specification	
		L:- 10° C 5mins			Limit	
4	High Temperature	TEMP. : +100°C	1000hrs	22pcs	L: Lower	0/1
	Storage				Specification	
5	Low Temperature	TEMP. : -40°C	1000hrs	22pcs	Limit	0/1
	Storage					
6	DC Operating Life	I _F =20mA	1000hrs	22pcs		0/1
7	High Temperature/	85°C / 85% R.H	1000hrs	22pcs		0/1
	High Humidity					

Everlight Electronics Co., Ltd. http:\\www.everlight.com Rev 2 Page: 8 of 10

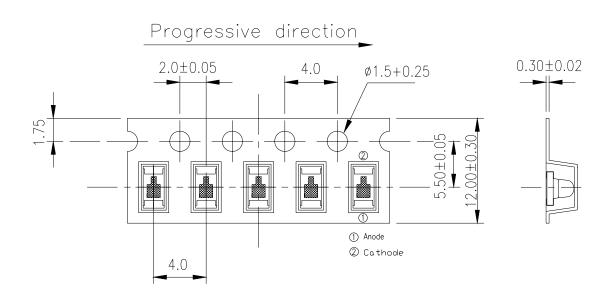


Package Dimensions



Note: The tolerances unless mentioned is ± 0.1 mm, Unit = mm

Taping Dimensions



Note: The tolerances unless mentioned is ± 0.1 mm, Unit = mm

Everlight Electronics Co., Ltd. http://www.everlight.com Rev 2 Page: 9 of 10



Packing Quantity Specification

- 1.1500Pcs/1Volume, 1Volume/1Bag
- 2.10Boxes/1Carton

Label Form Specification



CPN: Customer's Production Number

P/N : Production Number QTY: Packing Quantity

CAT: Ranks

HUE: Peak Wavelength

REF: Reference

LOT No: Lot Number

MADE IN TAIWAN: Production Place

Notes

- 1. Above specification may be changed without notice. EVERLIGHT will reserve authority on material change for above specification.
- 2. When using this product, please observe the absolute maximum ratings and the instructions for using outlined in these specification sheets. EVERLIGHT assumes no responsibility for any damage resulting from use of the product which does not comply with the absolute maximum ratings and the instructions included in these specification sheets.
- 3. These specification sheets include materials protected under copyright of EVERLIGHT corporation. Please don't reproduce or cause anyone to reproduce them without EVERLIGHT's consent.

EVERLIGHT ELECTRONICS CO., LTD.

Office: No 25, Lane 76, Sec 3, Chung Yang Rd, Tucheng, Taipei 236, Taiwan, R.O.C Tel: 886-2-2267-2000, 2267-9936

Fax: 886-2267-6244, 2267-6189, 2267-6306

http:\\www.everlight.com

Everlight Electronics Co., Ltd. http://www.everlight.com Rev 2 Page: 10 of 10